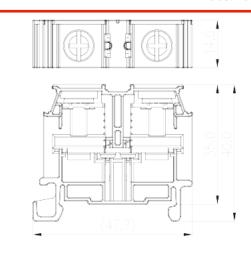


DKU60

NEMA Terminal Blocks > Rail Mounting

Date:2025-08-15





The web catalog is for reference only. Dinkle remains the right of product modification and engineering change of the design.

The final product is made according to engineering drawing.

Product Description

M5, 600V, 60A

General information

Short description	Feed-Through single level, Screw Connection
Category	Feed-Through single level
Pitch (mm)	14
Color	Refer to drawing
Connection method	Screw Connection
Type of locking	Rail mounting
Length (mm)	47.7
Width (mm)	14
Height (mm)	33.5 (TS-35N) /41 (TS-35/15N)
Number of poles	01P
Number of positions	01P
Level	1
Connection points	2

Material information

Insulation material	PC

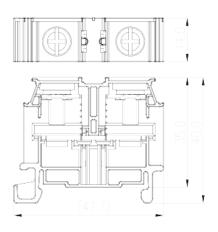



Insulation material group	Ша	
Flame retardant rating , compliant with UL94	V2	
Insulation resistance	□1000MΩ at DC 500V	
Conductor material	COPPER ALLOY	
Plating of conductor surface	Tin PLATED	
Connection data-IEC		
Rated voltage (V)	630	
Rated current (A)	76	
Rated voltage (III/3)(V)	630	
Rated impulse voltage (III/3)(KV)	8	
Conductor cross section solid. min (mm²)	0.5	
Conductor cross section solid.max (mm²)	16	
Conductor cross section stranded. min (mm²)	0.5	
Conductor cross section stranded. max (mm²)	16	
Screw thread	M5	
Philips screwdriver size	PH2	
Rated torque (N.m)	2.6~3.7	
Recommend tightening torque. min (N.m)	2.6	
Recommend tightening torque. max (N.m)	3.7	
Stripping Length (mm)	The stripping length depends on the specification provided by the cablelug manufacturer.	
Mounting rail	TS-35N \ TS-35/15N	
End cover plate required	YES	
Grounding connections	NO	
Connection data-UL		
Rated voltage (UL/CUL Group B)(V)	600	
Rated current (UL/CUL Group B)(A)	60	
Rated voltage (UL/CUL Group C)(V)	600	
Rated current (UL/CUL Group C)(A)	60	
Rated voltage (UL/CUL Group D)(V)	600	
Rated current (UL/CUL Group D)(A)	60	
Min. solid wire connection (AWG) acc. to UL/CUL	20	
Max. solid wire connection AWG acc. to UL/CUL	6	



Min. stranded wire connection AWG acc. to UL/CUL	20
Max. stranded wire connection AWG acc. to UL/CUL	6
Environment & Safety	
Back of the hand protection (YES or NO)	YES
Finger protection (YES or NO)	NO
Operating temperature. max (°C)	125
Operating temperature. min (°C)	-40
UL Recognized	
Wire Range (Group B)(AWG)	20-6
Rated voltage (Group B)(V)	600
Rated current (Group B)(A)	60
Wire Range (Group C)(AWG)	20-6
Rated voltage (Group C)(V)	600
Rated current (Group C)(A)	60
Wire Range (Group D)(AWG)	20-6
Rated voltage (Group D)(V)	600
Rated current (Group D)(A)	60
CUL Recognized	
Wire Range (Group B)(AWG)	20-6
Rated voltage (Group B)(V)	600
Rated current (Group B)(A)	60
Wire Range (Group C)(AWG)	20-6
Rated voltage (Group C)(V)	600
Rated current (Group C)(A)	60
Wire Ranget (Group D)(AWG)	20-6
Rated voltage (Group D)(V)	600
Rated current (Group D)(A)	60

Drawings





Approvals







